

4000 & 8000 SERIES FASTRAC | 4160, 4190, 4220, 8290, 8330

Rated power: 167-335hp (125-250kW) Torque: 825 - 1,450Nm Rear lift capacity: 7,000 – 10,000kg



FASTRAC

The FASTRAC iCON control system is the final piece of the jigsaw, integrating precision agriculture technology, a configurable control system and newly developed Smart Transmission Control (STC); all within an updated, class-leading operator environment. Alongside the other Fastrac benefits of productivity, versatility, comfort, safety, and speed it's all the tractor you will ever need.





FASTRAC ICON VERSATILITY.

Front and rear hitches, PTOs and rear deck allow the attachment of many implements. 4-wheel steer with selectable steering modes on the 4000 Series adds further versatility.

FASTRAC ICON COMFORT.

The Fastrac's iconic ride comfort is delivered by a combination of advanced suspension and mid-mounted cab. An adjustable screen, seat, armrest and configurable controls provide extra comfort.



FASTRAC ICON SAFETY.

All-round disc brakes deliver greater stopping power, while ABS as standard provides exceptional control when braking. The anti-roll bars and advanced suspension system offer improved stability at high speed.

FASTRAC ICON SPEED.

Get ahead of the competition with class-leading speeds on road and infield, with a maximum speed of up to 70kph.

12°C anti per Y'm Kakon 21.0°C 880 % 2 • JCB (CON . FASTRAC

A bespoke operator experience

iCONFIGURE is the creation of a bespoke operator experience. It features 50 control profiles, with the ability to assign functions to both the main and auxiliary joysticks. Profiles can be saved for easy change over between operators and implements. The main joystick has five configurable buttons and the optional auxiliary joystick has four. The configurable buttons can be programmed for functions such as hitch controls, PTO control, and transmission settings. The auxiliary joystick also benefits from an assignable proportional rocker and a two-axis proportional hydraulic control.

- Fully configurable, allowing operators to have a set-up that suits them
- Reduces operator fatigue by helping to simplify processes
- Control profiles are saved for easy change over between operators

Precision technology at your fingertips

iCONNECT is the integration of precision technology including ISOBUS and GPS. The JCB Fastrac iCON offers level 2 ISOBUS which includes features such as Universal Terminal, AUX-N functionality and basic task control. Section and rate control can also be unlocked. JCB GPS utilises an industry proven NOVATEL Smart-7 receiver and a custom JCB user interface. A DAB digital radio with Bluetooth connectivity is fitted as standard and can be controlled through the screen, or with the dedicated armrest hardware.

- Fully integrated precision technology solution from factory
- Easy to use fingertip control
- Improved precision for a variety of applications

FASTRAC CONNECT

JCB

Redefining your driving experience

iCONTROL redefines operation and drive comfort through new drive software called Smart Transmission Control (STC). It operates on a speed-based system, where the driver selects the desired forward speed and the tractor controls the engine speed and transmission ratio, maintaining the required speed under changing loads. The operator can now seamlessly switch between pedal, joystick, or roller control. They can also select one of two pre-set cruise speeds at the touch of a button.

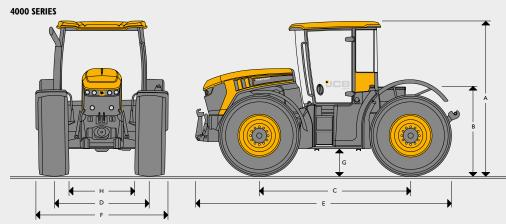
 Seamless operation with the flexibility to meet operator preferences

Precise control of speed to match application needs
Efficient power delivery

FASTRAC CONTROL

(@

STATIC DIMENSIONS

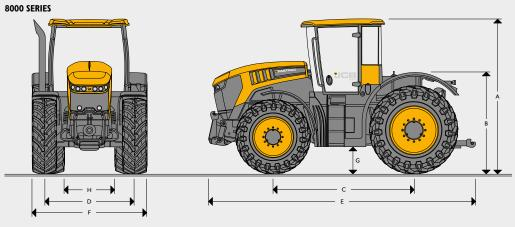


STATIC DIMENSIONS

			4160, 4190, 4220	8290, 8330
Tyre	es		540/65 R34	540/65 R38 + 710/60 R42
А	Height over cab	m	3.00	3.45
В	Height to deck	m	1.67	2.06
С	Wheelbase	m	2.98	3.13
D	Track width	m	1.83 / 2.00 standard	2.03
Е	Overall length	m	5.40	5.65
F	Overall width	m	2.55	2.55
G	Ground clearance	m	0.45	0.60
Н	Width between tyres	m	1.47	1.1

ENGINE						
Model		4160	4190	4220	8290	8330
Engine type				AGCO Power		
Model			66 LFTN		84 L	FVC
Cylinders / Capacity	СС		6 / 6596		6 / 8	3419
Bore / Stroke	mm		108/120		111,	/ 145
Injection		BOSCH CP4 Common rail				
Rated Power hp @ 2100rpm	hp (kW)	167 (125)	198 (141)	218(163)	281 (210)	335 (250)
Maximum Power hp @ 1900rpm	hp (kW)	178 (133)	210(157)	235 (175)	306 (228)	348 (260)
Maximum Torque @ 1500rpm	Nm	825	945	1000	1320	1450
Cooling			Std: viscous coupli	ng fan. Opt: variabl	e pitch reverse fan	
Air cleaner			Pc	wercore dry eleme	ent	
Aspiration		Turbo	ocharged and interc	cooled	Twin turbocharge	ed and intercooled

CAPACITIES			
		4160, 4190, 4220	8290, 8330
Fuel tank	litres	390	600
Hydraulic tank	litres	130	150
Urea tank	litres	45	70



HYDRAULICS				
		4160, 4190, 4220	8290, 8330	
Rear 3 point linkage control		Electronic raise/lower with depth, draft/position intermix, rate of drop and maximum lift height control plus external lift and lower.		
Rear 3 point linkage type		Category 3; Quick attach hook ends, eye end top link.	Category 3; Quick attach hook ends, eye end top link, Cat 4N available.	
Rear 3 point linkage capacity	kg	7000/8000	10000	
Front 3 point linkage (optional) control		Electronic raise/lower with depth, rate of drop and maximum lift height control plus externa lift and lower.		
Front 3 point linkage (optional) type		Category 3N; Quick attach hook ends, folding arm.		
Front 3 point linkage (optional) capacity kg		3500		

AUXILIARY HYDRAULICS						
		4160, 4190, 4220	8290, 8330			
Max. oil flow @2100rpm rated speed	l/min	195	178			
Flow per slice	l/min	100	140			
Operating pressure	bar	2	10			
Standard (Agricultural version)		4 rear spools with rear free flow return				
Optional (Agricultural version)		4 or 5 rear spools, 0, 1 or 2 front spools, front free flow return, rear load sensing hydraulic connection (power beyond).				
Standard (Utility version)		3 front and 3 rear spools with rear free flow return	n/a			
Optional (Utility version)		2 rear spool valves, 4 front spool valves, front free flow return, rear load sensing hydraulic connection (power beyond)	n/a			
Couplers		ISO deluxe quick release (n	elease under pressure type)			

SUSPENSION						
	4160, 4190, 4220	8290, 8330				
Front and rear: Hydro-pneumatic self levelling.	55mm double-acting	63mm double-acting				

ELECTRICAL SYSTEM					
System voltage	Volt	12			
Alternator output	Amp	200			
Battery capacity	Amp hour	2 × 1 10			

VEHICLE WEIGHTS						
	4160, 4190, 4220			8290, 8330		
	Front axle	Rear axle	Total	Front axle	Rear axle	Total
Base machine	3,845	3,730	7,575	5,920	5,330	11,250
+600/70 R30, front link and front PTO	4,870	4,370	9,240	6,420	6,150	12,570
Maximum permissible mass	8,000	10,000	14,500	9,000	11,500	18,000

POWER TAKE OFF						
		4160	4190	4220	8290	8330
Rear PTO type			ith electro hydraulic : ctro-hydraulic speed	2-speed pto with electro hydraulic soft engage and electro-hydraulic speed shift		
Actuation		Electro Hydraulic				
Rear PTO speeds		540/1000/540E/1000E			540E / 1000	
PTO power	hp (kW)	140 (103)	169 (124)	197 (145)	272 (203)	310(231)
Front PTO speed (option)		1000rpm @ 2030 engine rpm (Centre output or utility offset output)			1000rpm @ 20)30 engine rpm

AXLES					
	4000 Series	8000 Series			
Туре	Beam with outboard epicyclic reduction hubs.				
Wheel mountings	2 stud front axle, 2 stud rear axle.	10 stud front axle, 16 stud rear axle			
Four wheel drive engagement	Electrohydrau	lic front & rear.			
Differentials	Front & Rear: electro	hydraulic soft engage.			

STEERING				
	4160, 4190, 4220	8290, 8330		
Standard steering	Hydrostatic - fixed ratio	Dual line hydrostatic - fixed ratio		
Optional steering	GPS ready with Rapid Steer			
Steering column	Tilt and telescope adjustable			

BRAKES	
Туре	Outboard ABS disc brakes all round with electronically controlled park brake.
Trailer brakes	Twin line air trailer brakes. Territory specific single line hydraulic trailer brakes. Air trailer brake automatically applied by tractor park brake. I 2V trailer ABS supply socket as standard.

TRANSMISSION				
		4160, 4190, 4220	8290, 8330	
Transmission type		AGCO MLI 80 CVT	AGCO ML260 CVT	
Low range speed	kph	0-40	0-40	
High range speed	kph	0-60	0-70	


WHEELS AND TYRES				
	4160, 4190, 4220			
	Size	Track width (mm)		
Agricultural pattern	VF 540/65 R30	1870/2000		
Agricultural pattern	IF 540/65 R34	1870/2000		
Agricultural pattern	VF 540/65 R34	1870/2000		
Agricultural pattern	IF 600/70 R30	1916/2000		
Agricultural pattern	VF 600/70 R30	1916/2000		
Utility pattern	540/65 R28	1870		
Utility pattern	540/65 R30	1870		
Agricultural pattern (Row crop)	VF 380/85 R38	Variable		

WHEELS AND TYRES				
	8290, 8330			
	Size	Track width (mm)		
Agricultural pattern	VF 540/65R38 + VF 710/60R42	2000 + 1835		
Agricultural pattern	VF 600/60R38 + VF 710/60R42	2000 + 2000		
Agricultural pattern	IF 650/65R34 + 900/50R42	2208 + 2040		
Utility pattern	440/80R34 + 650/65R38	2109 + 1905		
Utility pattern	600/70R34 + 650/65R42	2000 + 2000		
Agricultural pattern (Row crop)	VF 480/70R38 + VF 480/80R46	Variable		

EQUIPMENT – BASED ON 4220 AND 8330				
	Standard	Field Pro	Pro Line	
Heated Cloth Seat	•	-	-	
Deluxe ½ Leather Heated and Ventilated Seat	+	•	•	
Under Seat Cool Box	•	•	•	
Electric Heated Mirrors	•	•	•	
Heated Front and Rear Windscreen	+	+	•	
Shuttle Lever	+	•	•	
Rear Hitch Camera	+	+	•	
Front and rear camera sockets	+	+	-	
Smokers Pack	+	+	•	
Interior Rear-View Mirror	+	+	•	
Twin Amber Beacons	+	+	•	
Cab Carpet	+	+	•	
6 Front 6 Rear Halogen Work Lights	•	-	-	
6 Front 6 Rear LED Work lights	+	•	•	
LED Road Lights (Incl. LED Aux Headlights)	+	+	•	
Manual Stabilisers	•	-	-	
Automatic Stabilisers	+	•	•	
Power Beyond	+	•	•	

	Standard	Field Pro	Pro Line
Fender Spool Controls	+	•	•
Front Free Flow Return	+	+	•
JCB GPS	+	+	+
ISOBUS Level 2	+	•	•
Task control – section control and variable rate	-	+	+
Front Power and Lighting Socket	+	+	•
Rear Power Socket	+	+	•
GPS Ready & Rapid Steer	+	•	•
Headland Turn Assist	+	•	•
Eye End Top Link	•	•	-
Hook End Top Link	+	+	-
Hydraulic Top Link	+	+	•
Road Performance Package	+	+	•

TANDARD • OPTIONAL + NOT AVAILABLE -



ONE COMPANY, OVER 300 MACHINES.

Your nearest JCB dealer	4000 & 8000 SERIES FASTRAC 4160, 4190, 4220, 8290, 8330 Rated power: 167-335hp (125-250kW) Torque: 825 - 1,450Nm Rear lift capacity: 7,000 – 10,000kg	
29846 en-GB 04/22 Issue I	JCB Sales Limited, Rocester, Staffordshire, United Kingdom ST14 5JP. Tel: +44 (0)1889 590312 Email: salesinfo@jcb.com Download the very latest information on this product range at: www.jcb.com ©2022.JCB Sales. All rights reserved. No part of this publication may be reproduced, stored in a retrieval system, or transmitted in any form or by any other means, electronic, mechanical, photocopying or otherwise, without prior permission from JCB Sales. All references in this publication to operating weights, sizes, capacities and other performance measurements are provided for guidance only and may vary dependant upon the exact specification of machine. They should not therefore be relied upon in relation to suitability for a particular application. Guidance and advice should always be sought from your JCB Dealer. JCB reserves the right to change specifications without notice. Illustrations and specifications shown may include optional equipment and accessories. The JCB logo is a registreed trademark of JC B Bandford Excavators Ltd.	